

# SERENE

ZERO CLEARANCE DIRECT VENT GAS FIREPLACE



# FEELING SERENE?

At the end of a busy day, cozy up to the new **SERENE** by Marquis. With beautiful designer details and the highest quality craftsmanship, **SERENE** combines pure comfort with a wow factor that comes from your choice of rocks and driftwood, decorative stones, cannonballs or ember glass. Relax and unwind the **SERENE** way.

Visit **www.marquisfireplaces.net** to see the latest evolution in fireplaces.

#### SERENE 47 AND 60

#### STANDARD FEATURES

- Hi/Low Millivolt or IPI valve system will operate during power failures
- Bronze Glass
- Mobile Home, Bedroom and Bed Sitting Room approved
- Proflame II<sup>†</sup> Models include remote control features flame, fan, thermostat, smart-thermostat and LED lights (non-dimmable)
- Safety Screen Barrier

#### **OPTIONAL FEATURES**

Surround: Black or Stainless Steel

Fan Kit: Heat activated with variable speed control

Universal Light Kit: Two Lamps (accent lighting)

Wall Mount Thermostat: Standard on/off or Programmable 5 day (weekday) and 2 day (weekend)

**Log Sets:** Three Piece Driftwood Set (MQ46D), Four Piece Driftwood with Four Rocks (MQRBD1), Three Piece Driftwood Log Set (MQRBD4), Five Piece Driftwood Set (MQRBD3), or Five Piece Birch Log Set (MQRBRW)

**Media Options:** Contemporary Rocks, Decorative Stones, Decorative Ember Glass (Glacier Ice, Cobalt Blue, Black, Bronze, White), Ember Chunks or Multi-Colored Cannonballs

Liners: Porcelain Reflective, Fluted Brick (Serene 47), or Stacked Stone (Serene 60)

**Remote Controls:** Thermostat on/off, Thermostat on/off modulating, Thermostat on/off modulating, fan control and lights

#### **Enclosure Grill Opening:**

Front – SERENE 47 46 ¾" W x 2 5%" H
Front – SERENE 60 60 5%" W x 3 5%" H
Sides – SERENE 47/60 15 ¼" W x 6 5%" H











#### SERENE 47 PRODUCT DIMENSIONS

# **FRONT VIEW**

**TOP VIEW** 

VENT

SHIELD

## Ø7" - Ø4"

VENT

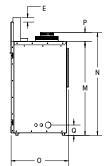
SHIELD

Width Height Depth 46 5/8" 38 5/8" 17 3/4"

#### FRAMING DIMENSIONS

Width Height Depth 38 3/4" 18 1/4"\*

# SIDE VIEW



**A** 46 5/8" **B** 41 5/8" C 38 5/8" **D** 35 11/16" E 2 1/4" F 3/4" **G** 15 %" H 11"

I 8 <sup>13</sup>/<sub>16</sub>" J 34 5/8" K 17 3/4"

L 11 1/16" M 29 1/16"

N 31 11/16"

O 17 3/4"

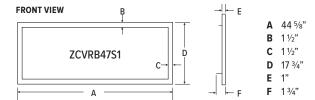
**P** 2 11/16"

Q 3 <sup>3</sup>/<sub>16</sub>"

#### **FIREPLACE DIMENSIONS**

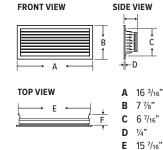
#### \*dependent of finishing material used.

#### OPTIONAL WALL SURROUND

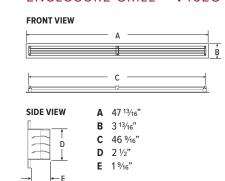


**F** 2 9/16"

#### **OPTIONAL SIDE** GRILL - VL60EGS



#### **OPTIONAL FRONT ENCLOSURE GRILL - V46EG**



### **SERENE 60**

#### SERENE 60 PRODUCT SPECIFICATIONS

MODEL ZCVRB60N ZCVRB60LP ZCVRB60NE ZCVRB60LPE

> MQZCVRB60NE2 MQZCVRB60LPE2

Fuel Natural Propane **Gas Control** Millivolt / IPI Millivolt / IPI 35,000 BTU Input Max. 35,000 BTU 23,000 BTU 28,000 BTU Input Min. FE (P.4.1-15) 55.27%/56.66% 55.27%/56.66% **Glass Size** 60"W x 17 %"H 60"W x 17 %"H

5"/8" 5"/8" Venting

#### VENTED CHASE OPTION

#### WITH OPENINGS (NO GRILLS)

Min. Enclosure Height Min. Opening Below Ceiling

#### WITH GRILLS (MIN. AIR FREE OPENINGS)

Min. Enclosure Height

Grill Opening (Max. distance from top of enclosure) 3/4"

#### SERENE 60

Min. 200 sq/in.

76"

1-7/8"

220 sq/in.

76"



ZCVRB60N Zero Clearance Direct Vent Gas Fireplace (Natural Gas), MQG5W Glass Media (White x2), ZCVRB60PL Porcelain Liners.



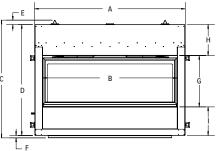
ZCVRB60N Zero Clearance Direct Vent Gas Fireplace (Natural Gas), RBCB1 Cannonballs, ZCVRB60PL Porcelain Liners.





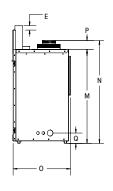
#### SERENE 60 PRODUCT DIMENSIONS

# FRONT VIEW



## **TOP VIEW** Ø8" – Ø5" VENT VENT SHIELD SHIELD

#### SIDE VIEW



A 66 3/16" **B** 61 1/8" C 39 %16" **D** 38 5/16" E ½" F 3/4" **G** 19 15/16" H 9 %16"

I 8 <sup>13</sup>/<sub>16</sub>" J 53 3/8" **K** 19 3/8"

L 11 %16" M 33 1/16"

N 35 3/4"

O 18 3/4"

**P** 2 11/16"

Q 3 <sup>3</sup>/<sub>16</sub>"

#### **FIREPLACE DIMENSIONS**

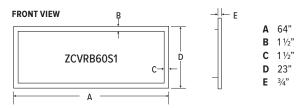
Width Height Depth 66 3/16" 39 9/16" 19 3/8"

#### FRAMING DIMENSIONS

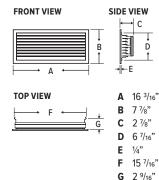
Width Height Depth 39 3/4" 19 1/4"\*

\*dependent of finishing material used.


#### OPTIONAL WALL SURROUND



#### OPTIONAL SIDE GRILL - VL60EGS




#### OPTIONAL FRONT **ENCLOSURE GRILL - VL60EG**



#### SERENE 47 AND 60 ACCESSORY OPTIONS


#### LOG SETS




MQ46D 3-Piece Driftwood Set




MQRBD1 4-Piece Driftwood Set with 4 Rocks



MQRBD2 3-Piece Driftwood Set




MQRBD4 (3-Piece) MQRBD3 (5-Piece) Driftwood Set



MQRBRW 5-Piece Birch Log Set


#### LINERS



Fluted (ZCVRB47 Only)



Porcelain Reflective



Stacked Brick (ZCVRB60 Only)

#### WALL SURROUNDS



Black



**Stainless** 

#### MEDIA OPTIONS



MQG5ZG Zircon Glacier Ice Glass



MQG5A Cobalt Ember Glass




MQG5B Black Ember Glass



MQG5C Bronze Ember Glass



MQG5W White Ember Glass



MQEMBER Ember Chunks




MQSTONE Decorative Stones



MQROCK2 Natural Rock Set



MQROCK3 Multi-Colored Rock Set



RBCB1 Multi-Colored Cannonballs

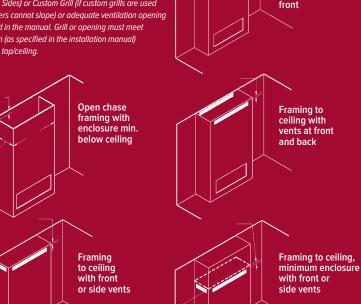
#### **VENTED CHASE OPTION**

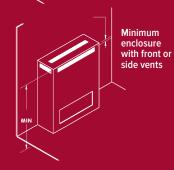
The chase of the appliance may be vented to achieve Cool Touch Walls or reduced Mantel Clearances. The following options are available to vent the chase:

- The top of the chase can be left open.
- A grill can be installed on the front of the chase.
- If the chase bumps out into the room, side grills can be installed on each side of the chase.

#### See illustrations and manual for further information.

Minimum enclosure height for a vented chase is measured from bottom of fireplace, ventilation of minimum free air opening is required. Choose between our Enclosure Grills (Front or Sides) or Custom Grill (if custom grills are used the louvers cannot slope) or adequate ventilation opening as stated in the manual. Grill or opening must meet minimum (as specified in the installation manual) of chase top/ceiling.







Framing

to ceiling

with open

NOTE: To vent the fireplace chase, removal of vent shields from the fireplace is required.





Marquis Fireplaces maintains a program of continuous testing, refinement and improvements of all its products. Some aspect of units shown here may be changed at any time without notice or obligation.

Certification: Certified to ANSI Z21.88-2017,CSA 2.33-2017 Vented Gas Fireplace Heaters.

Note: Components may have to be ordered separately to create a complete unit. Discuss with your local Marquis Dealer for clarification.

# Canadä

# **ENERGUIDE**

Look for the **EnerGuide** Gas Fireplace Energy Efficiency Rating in this brochure

Based on CSA P.4.1-15



#### FOR CALIFORNIA RESIDENTS ONLY:

WARNING! This product can expose you to chemicals including Carbon Monoxide, that is an externally vented by-product of fuel consumption, which is [are] known to the State of California to cause birth defects or other reproductive harm. For more information, visit www.P65Warnings.ca.gov.

Crafted entirely in Canada, each Marquis fireplace is built to the highest standards and made to last.



2340 Logan Avenue Winnipeg, Manitoba, CAN R2R 2V3 Phone: 204.632.1962 Fax: 204.632.1960 marquisfireplaces.net

LIMITED LIFETIME WARRANTY

Printed in Canada B104 - 02/2020